

MONDAY 27TH APRIL - FRIDAY IST MAY MS. N. FOX, MS. J. TROY AND MS. C. FOX

WELCOME TO WEEK 2

- Hi boys and girls I hope you all got on alright with your work last week and still made time to play out in your garden or go for a walk.
- This week I was keeping busy by doing lots of running, baking and I finished the book I was reading it had 398 pages in it.
- I decided to make a red velvet cake with strawberries and chocolate sprinkles on top it was delicious which you can see in the picture.
- I will have some nice cupcakes and treats for you all when we are all back in school.
- Don't forget you can share some pictures of what you have been doing by sending them to Ms. Healy.
- Enjoy this weeks English activities.
- See you soon Ms. N. Fox



MINDFULNESS AND MEDITATION

- This week try some mindfulness and breathing exercises before you start your school work so that you are nice and calm and relaxed.
- This video might be a nice way to do it:
- https://www.youtube.com/watch?v=YFdZXwE6fRE
- Or you can simply close your eyes, then breathe in and hold for 5seconds and then out.
- Repeat this five times.

YOU WILL NEED:

- A copy book to record all your work
- Pens, pencils, colours, rubber
- An adult to help sometimes!




CONTENT OF WORK:

- Monday News
- Tuesday Phonics
- Wednesday Character description
- Thursday Grammar
- Friday Comprehension
- Read every day
- Spellings into sentences everyday
- Gaeilge practice words everyday
- Gaeilge sentences Friday



READING - EVERYDAY

- Try to read for 15minutes everyday.
- Read some of the books that you have at home.
- Give some audio books a try on this website:
- https://stories.audible.com/discovery
- If you are a member of the library you can get ebooks or audio books from this website:
- https://www.librariesireland.ie/news/online-services-during-coronavirus



SPELLINGS

- This week we have Set A and Set B for our spellings you only have to choose one.
- Try challenge yourself by choosing Set A but if you find these too tricky then choose Set B
- Each day put your spellings into sentences like you normally do for homework.
- On Friday do your own mini spelling test at home and if you try your best you might have earned a Friday treat like an ice cream if the weather is nice.



SET A

Set A	Look	Say	Cover and Write	Check
Monday	baby			
	lady			
	holly			
Tuesday	puppy			
	fairy			
	silly			
Wednesday	hurry			
	cherry			
	lazy			
Thursday	history			
	angry			
	empty			

SET B

Set B	Look	Say	Cover and Write	Check
Monday	lip			
	ship			
	chip			
Tuesday	bug			
	rug			
	hug			
Wednesday	the			
	my			
	and			
Thursday	pot			
	hot			
	cot			

MONDAY

- Write about your news from last week or something you did at the weekend.
- Why not write about a game you played, a picture you drew or a book that you have read.
- Remember this is recount writing so make sure to have as much detail as possible:
- Who?
- What?
- Where?
- When?
- Why?
- How?



TUESDAY: SPELLINGS

- This week we are looking at the letter 'y'. Sometimes this letter plays tricks and says a different sound such as the 'ee' sound.
- See if you can think of any other words that have this sound and put them into sentences.
- Here are some picture clues to words with y saying ee:







ALL OF THESE WORDS SAY THE SAME SOUND BUT ARE SPELT DIFFERENTLY (Y, EE, EA) SEE IF YOU CAN SORT THE WORDS:

silly bee happy read beak hungry busy cheese see leaf clean tree

y	ee	ea

WEDNESDAY - CHARACTER DESCRIPTION



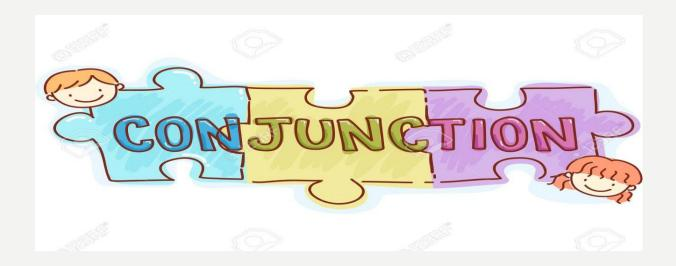
- In a story we always have characters.
- It is important that in a story we describe the characters using adjectives.
- Remember: adjectives are describing words for example fluffy, hard, large, smooth.
- When we are describing characters we need to describe two things:
- I. What they look like on the outside: tall, hairy, pretty
- 2. What they look like on the inside: funny, shy, helpful, forgetful, kind
- In the next slide you will see a picture of the character you will all know. Imagine an alien has come to earth and you have to describe this character to them now write your description.
- Include what they look like on the outside and inside and make sure to say how you know they are like that on the inside. Then draw your own picture of this character.

SHREK



THURSDAY: CONJUNCTIONS

- A conjunction is a word that joins other words or groups of words together.
- Six of the most useful ones are: and, but, because, or, so and while.
- Here are two short videos to help you learn more about conjunctions:
- https://www.youtube.com/watch?v=nNGiDfCX7Pl
- https://www.youtube.com/watch?v=vOIKBvDX_Ik



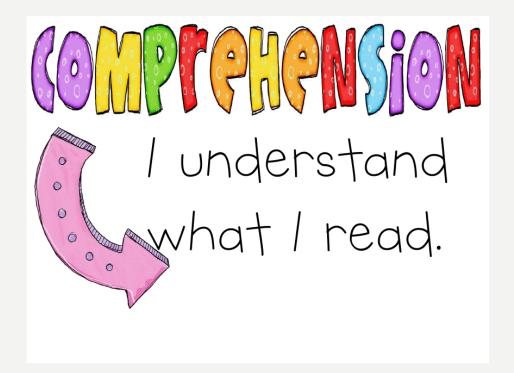
THURSDAY: CONJUNCTIONS

- Choose the correct conjunction to go into each of these sentences.
- Remember the conjunctions are: and, but, so, because, or, while
- I. Kim ran fast in the race _____ she did not win.
- 2. Is there time to play _____ is it too late?
- 3. I was late for school _____I overslept.
- 4. We went to the country _____ had a picnic.
- 5. The horse was hungry _____ he ate some oats.
- 6. They listened quietly _____ the band played.



FRIDAY - COMPREHENSION

- See if you can read this short story in the next slide and answer the questions.
- Remember to write full sentences when writing the answers for example:
- Emma's bike is_____ in colour.



THE NEW BIKE

Emma has a new bike. It is bright pink and shiny. It was a gift from her uncle. He hid it behind a bush to surprise her. When Emma looked behind the bush and saw the bike she jumped for joy. It was just what she wanted. She made her uncle a card to say thank you. She loves her new bicycle and can't wait to cycle it.

Questions:

- I. What colour is the bike?
- 2. Who was it a gift from?
- 3. Where was it hidden?
- 4. What did Emma do when she saw the bike?
- 5. How did she say thank you to her uncle?
- 6. Also in the text see if you can find:
- 7. A word in the 'id' word family:_____
- 8. A word with the 'sh' digraph in it:_____
- 9. Words in the past tense(end in ed):_____
- 10. Write down a word that rhymes with bike:_____



GAEILGE







Seomra suí



shutterstock.com • 319761908

cistin



Seomra leaba



Seomra folchta

GAEILGE - SEOMRA LEABA

- Cé mheád seomra leaba i do teach? (how many bedrooms in your house)
- Tá_____seomra leaba i mo theach. (there are____bedrooms in my house)
- Activity:Write out these sentences in Irish and then draw a picture of your bedroom.



GAEILGE

- It is important to try keep practicing your Gaeilge.
- Why not try out this website:
- https://seideansi.ie/rang2.php
- You can look at a picture from a story and choose the correct sentence to match it.
- There are also some fun Gaeilge card games.



WELL DONE

- Try do as much of the work as possible but don't worry if you can't get it all done.
- Well done on completing another week of work.
- Give yourself a pat on the back.
- I am looking forward to seeing all of your work soon.

