Senior Infant work plan for the week 25<sup>th</sup> to 29<sup>th</sup> May

#### SPHE, Art, Music, P.E., & Religion

If you would like any of your child's work displayed on the school website please send it to Gaye our HSCL teacher

<u>on</u>

WhatsApp 0877443779 or by email hscl@shjkillinarden.ie



# Things to be happy about.

Aim: Begin to be sensitive to the feelings of others and to realise that the actions of one individual can affect the feelings of another.




This week I want you to think about things that make you happy ©

There are lots of things that make me happy for example going for a walk with my friend and when my auntie comes to visit.

- > What about you? Finish the sentence -
  - I feel happy when.....
- Tell me about a time someone done something that made you feel happy?

# When I'm feeling happy.




- Click the link below to listen to this happy story.
  - As you listen have a think about all the people and things that make you happy Enjoy

<u>https://www.youtube.com/</u> <u>watch?v=fBlSYTkw6kc</u>

## What makes you happy?

• I want you to get a sheet of paper and draw and write about things and people that make you feel happy. You can do it like this one if you wish or better still do your own design.



### Something extra to think about...

 You have done great thinking about all the people and things that make you happy.




- Now think about how you can make your family happy?
- \* What can you do for your family?
  - Could you use kind words & nice behaviour?
  - Could you help your family with chores?



# Happy Rock Painting

- We have just talked about all the lovely things and people that make us happy – Now I want you to do something to make other people happy ©
- We are going to paint rocks with HAPPY pictures and messages.



# Happy Rocks



- Once you have painted your Happy Rock you can put it in your garden for your family to see.
- You can also place them somewhere like your front garden for others to see, in the park, on the window.
- They make other people very happy when we see them.

# Happy rocks

- Here are some from other children that I saw when I was on my walk today.
- They cheered me up ☺













#### Time to get creative 😊

- 1. Find a small rock from the garden or the park
- 2. You can use paint or markers.
- 3. Decide what you want to draw/paint on it

<u>**Tip:**</u> It's a good idea to draw and paint/colour it on some paper first before you do it on the rock.







4. GO!



Remember to send us a photo of your Happy Rock Have fun ©



#### Music

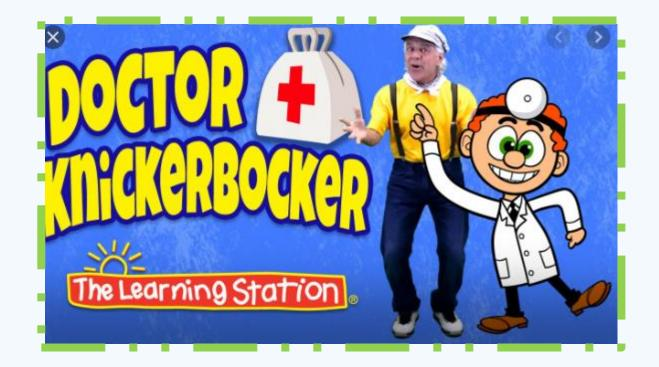
This week I want you to listen and join in this song you all know from school

Dr. Knickerbocker.

I know you love this -

Remember to keep the rhythm by clapping along

<u>https://www.youtube.com/watc</u> <u>h?v=5L40pXuNawY</u>









• <u>PE with Joe Wicks</u>

<u>https://www.youtube.com/playlist?list</u> =PLyCLoPd4VxBtWi7RnRLz6qHgOqW iB\_LrH

• Pop See Ko

<u>https://www.youtube.com/watch?v=P</u> <u>wn4beja1QE</u>

• <u>Run the Red Carpet</u>

https://www.youtube.com/watch?v=S hm8ByZswQ8





• <u>Rainbow breathing</u>

<u>https://www.youtube.com/watch?v=O2</u> <u>9e4rRMrV4</u>

• <u>Be the Pond</u>

<u>https://www.youtube.com/watch?v=wf</u> <u>5K3pP2IUQ</u>

• Butterfly stretch

<u>https://www.youtube.com/watch?v=oYI</u> <u>OTPJOuGk</u>





# May is the month of



Our Lady of Lourdes in 1858, Mether Mary appeared to St. Bernadette, a little girl in Leander, France. A miraculore spring appeared at a place theory by Our Lady and other miracles legan to happen. See appeared to Bernadette 18 times, assing people to trem back to God and gray for simmers. The Facet day is not 11 Perhasys.

see Agenered one



Mary

## May the month of Mary.

#### Grow In Love

).

Our religious education programme Grow in Love is available for free online at https://www.growinlove.ie/en/.

You can login using the following; • email: <u>trial@growinlove.ie</u>

- password: growinlove. •

As May is the month of Mary – please continue with the following lesson:


Theme 11 'Seasonal Lessons' - Lesson 3 'Mary'



#### Have you made your May Altar? Here's mine.



Colour the picture of Mary for May Or you can draw and colour one yourself..



# Great work. You've done fantastic!



0