



#### SPHE, Art, Music, P.E., & Religion

If you would like any of your child's work displayed on the school website please send it to Gaye our HSCL teacher

WhatsApp 0877443779 or by email hscl@shjkillinarden.ie

on



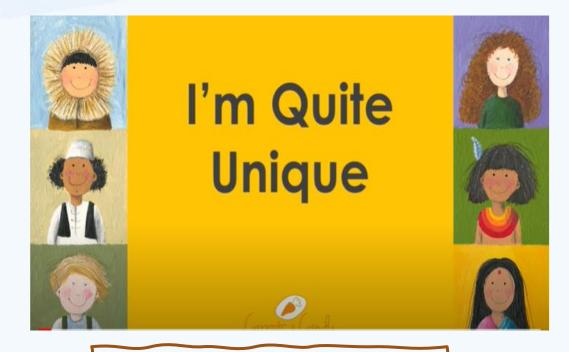
# Looking back, looking forward.

Aim: To allow for reflection on the programme and further encourage the children to see themselves as unique individuals.



- This week I want you to think about all the things that make you the truly amazing person that you are <sup>©</sup>
- There is only one you there will never be another person in the world who is exactly like you.
- This means that:
  - ✓ You are Unique
  - ✓ You are Special
  - ✓ You are Clever
  - ✓ You are Fabulous
  - ✓ You are a true Star

## Have a listen to this Rhyme



<u>https://www.youtube.com/</u> watch?v=0PnV8RbL6Wo

- Now I want you to think about ALL the wonderful things that make you unique.
- How many can you name?

## Thinking time.....

I want you to think about the following things that make you **Unique** and **Special**.

Think about:-

- What makes you happy?
- What special place do you like?
- What are you good at?
- Who thinks you are special and why do they think that?
- What things keep you healthy and safe?




## Sesame Street News Report: What Makes You Special?

 Have a listen to Murray Monster from Sesame Street asking children what makes them special.



## Activity time: You are Unique. You are a Star ©



- Now I want you to draw a star like this one or print this one out.
- Draw yourself in the middle.
- In each arm of the star write or draw in the answers to the questions that make you special and unique.

#### You are Special - You are Unique

Dream Big Work Hard.


Enjoy this song - sing along ©



https://www.youtube .com/watch?v=g4gElr KmXWo



# The Great White Shark



- This week I want you to draw this Great White Shark. <sup>©</sup>
- Click below for a stepby-step guide on how to draw this shark.

<u>https://www.youtube.com/w</u> <u>atch?v=XbmCDPn\_HuM</u>



Remember to send us that photo 😊

## Under the sea painting.



I also want you to paint an Under the Sea scene.

You can paint one this or better still come up with your own Unique and Special painting.

- What colours will you use under the sea?
- Will you include a sandy seabed?
- What fish & shellfish might you add?
- Enjoy 😊



We would Love to see a photo of it.



## Music

This week's song is all about sea-life.

Listen to this beautiful classical music from the Carnival of the Animals called

#### Aquarium

- > What instruments can you hear?
- > What does it remind you of?
- What is the tempo is it fast (Allegro) or slow (Adagio)?



https://www.youtube.com/ watch?v=a4lmvXYRfa4



<u>Ready for some</u> <u>exercise?</u>



P.E. with Joe Wicks

<u>https://www.youtube.com/playlist?list=PLyCLoP</u> <u>d4VxBtWi7RnRLz6qHgOqWiB\_LrH</u>

- <u>Under the Sea workout (Little Mermaid)</u>
  <u>https://www.youtube.com/watch?v=E7Q29evUb</u>
  <u>Gw</u>
- <u>Under the Sea Zumba</u>

<u>https://www.youtube.com/watch?v=1D09AXUGi</u> <u>vl</u>

• <u>Superheros unite Dance</u>

<u>https://www.youtube.com/watch?v=ok7V1pWtR</u> <u>zs</u>





<u>Rainbow breathing</u>

<u>https://www.youtube.com/watch?v=O2</u> <u>9e4rRMrV4</u>

• <u>Be the Pond</u>

<u>https://www.youtube.com/watch?v=wf</u> <u>5K3pP2IUQ</u>

• <u>Butterfly stretch</u>

<u>https://www.youtube.com/watch?v=oYI</u> <u>OTPJOuGk</u>



# We grow in Love



# We can grow in Love

## Grow In Love

Our religious education programme Grow in Love is available for free online at https://www.growinlove.ie/en/ .

You can login using the following; • email: <u>trial@growinlove.ie</u>

- password: growinlove. •

Please look with the following lesson:

Theme 10 – Grow in Love

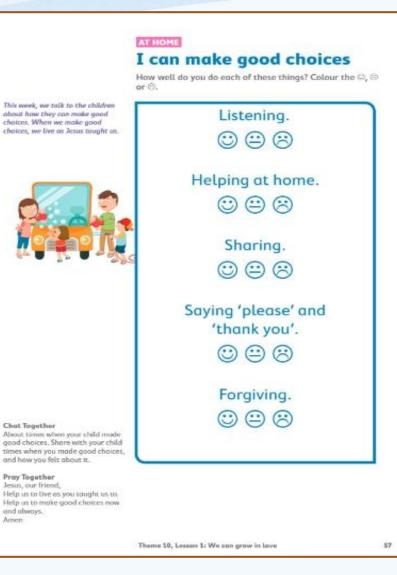
Lesson 2 - We continue to grow in Love




•Listen to the video clip of children talking about their favourite Bible stories.

•Talk to an adult at home about how to make good choices. This page can help you along.

•I know you make good choices.



- Which children in these pictures are making good choices?
- You can colour in the pictures.



#### Thank you..

..so much for your hard work all year. You have done super at school and at home. I hope you feel very proud of yourself.

And remember you are very special.



Dear boys and girls,

This is the last work you will be getting from us this year. After you have finished this work it will be the Summer Holidays. All the Senior Infant teachers wish you a very, very happy summer, filled with lots of fun.

We have missed you all very much and we are really looking forward to seeing you again after the holidays.

Please print off the Certificate on the next page and add your name.

<u>Ms Cafferkey, Ms McMahon</u> <u>Ms Hudson & Ms Mc Nelis</u>

